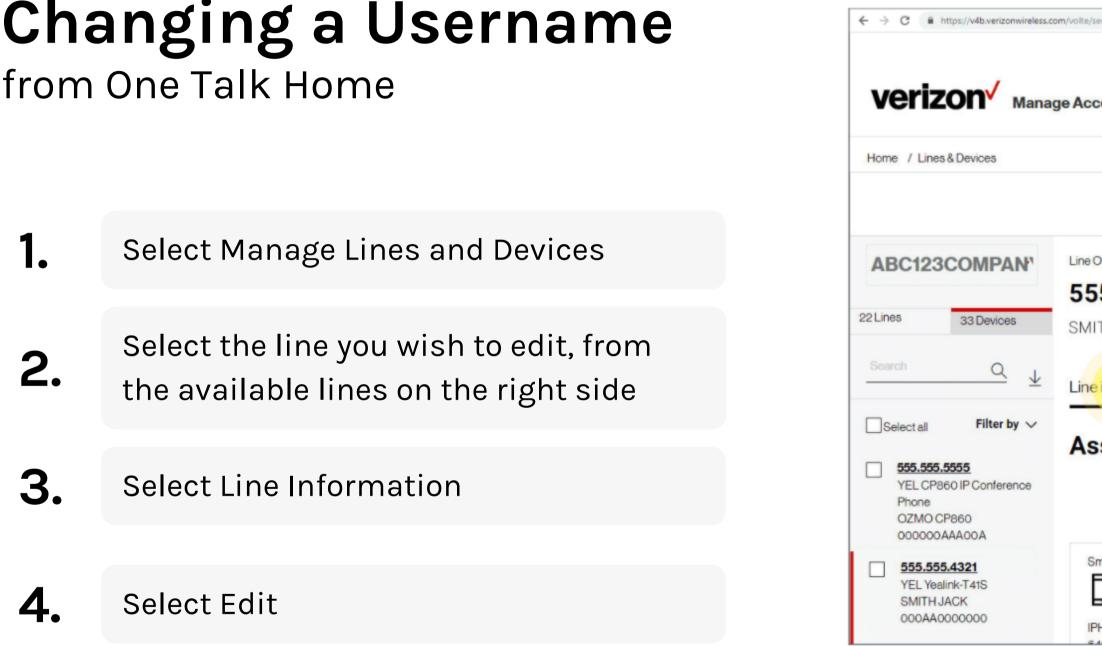


# **OFFICE COMMUNICATIONS One Talk Portal**

# Training



# Changing a Username from One Talk Home

secure/index#				\$	<u>ا</u> ا
			1	🕯 Jack Smith 🔻	r
count Support					
Overview	Account maintanan	transaction	Change		
5.555.4321	Account maintenand	ce transaction	Chang	e service type	
ITH JACK					
einformation Asso	ociated devices	User featu	ures		
ssociated dev	ces Z				
	Block Mob	ileapp 🛛 🔿		dd device	
Smart phone	Desk phone	N	Nobile client		
1	1日 1		# O		
PHONE 11 PRO MAX GRAY	Vacialis T440				
ACR VZ	Yealink-T41S				

# Adding a User to a Hunt Group

from One Talk Home

Select View/Manage Hunt Groups 

2. Select the Hunt Group you wish to edit

3.

4.

To add-Select Add Lines on the bottom right of the page, which will allow you to add any line not already in the group

To remove click the box next to any of the existing lines in the group, followed by the trash can icon

← → C		https://	v4b.ver	izonw	ireles
-------	--	----------	---------	-------	--------

### Hunt group Hiking

Name, the Calling ID Name and the Time Zone of the Hunt Group.

Settings	S	e	t	t	İ	n	g	S
----------	---	---	---	---	---	---	---	---

Advance to next number After 7 Rings

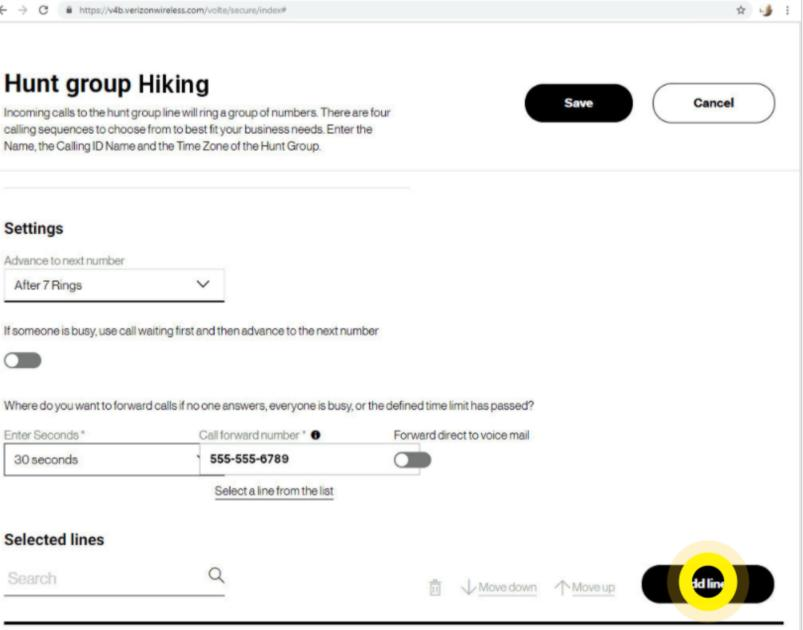


Enter Seconds'

30 seconds

Selected lines

Search



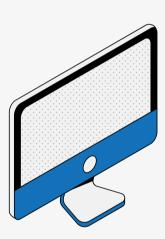
# **One Talk Support**

# resources



### Verizon Support

24/7 800) 757-0699



Interactive Simulator Tutorials

# click here



## Office Comm Support

support@officecommunications.net 956-310-1439

book a call